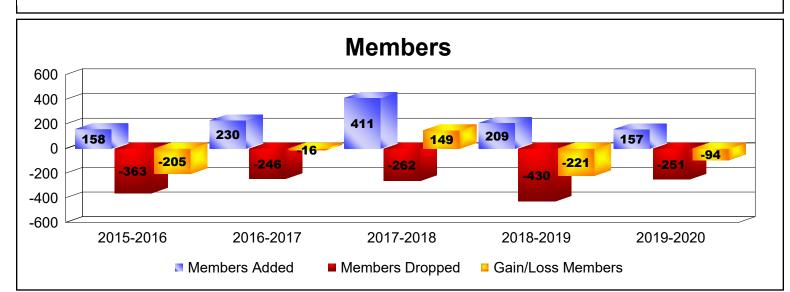
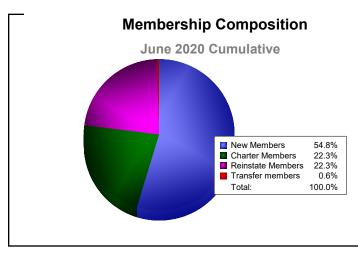
District LC 12

As of June 2020 Cumulative

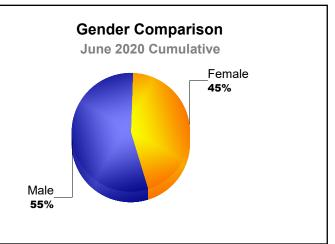
Year	New Clubs	Dropped Clubs	Gain/ Loss Clubs	New Members	Charter Members	Reinstate Members	Transfer Members	Total Member Added	Total Members Dropped	Gain/ Loss Members
2015-2016	0	-8	-8	144	3	3	8	158	-363	-205
2016-2017	0	-3	-3	190	8	30	2	230	-246	-16
2017-2018	3	0	3	303	72	27	9	411	-262	149
2018-2019	0	-6	-6	150	23	20	16	209	-430	-221
2019-2020	1	-2	-1	86	35	35	1	157	-251	-94
Average	1	-4	-3	175	28	23	7	233	-310	-77
$\begin{array}{c} 4\\ 2\\ 0\\ -2\\ -2\\ -4\\ -8\\ \end{array}$										
-8 -	2015-2016		2016-2017		2017-2018		2018-2019		2019-2020	



Dropped Clubs Gain/Loss Clubs



New Clubs



MBR0065